Investment in State Postsecondary Education

What Do Students Pay? What Do States Pay?

And What Should Each Expect In Return?

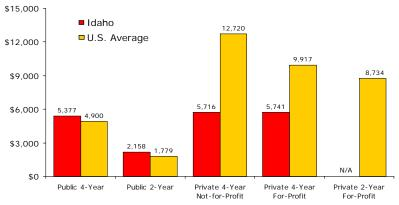
Idaho

Student Investment in Postsecondary Education



What Do Idaho Students Pay Relative to the U.S. Average?

Net Undergraduate Tuition and Fees* In Idaho Compared to the U.S. Average, by Sector for 2002-03

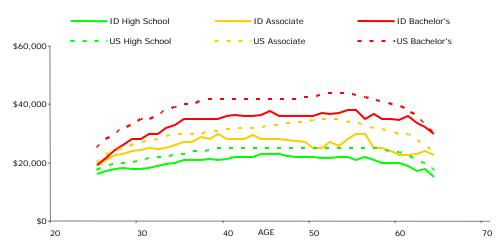


*Net undergraduate tuition and fees includes tuition, fees, and other expenses for a full-time resident freshman minus the total of all federal, state and institutional grant aid for the academic year. Room and board costs are not included even though some portion of the total grant aid could be used to defray room and board expenses.

Source: NCES, IPEDS Institutional Characteristics Survey and Student Financial Aid Survey, 2002

What are Idaho's Annual Earnings Relative to the U.S. Average?

Median Annual Earnings (Ages 25 to 64) by Degree-Level and Age

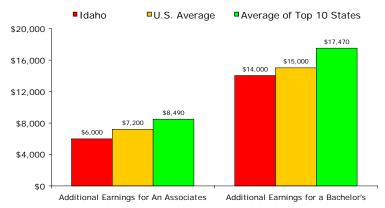


Note: Data for determining differences in earnings for public vs. private college graduates are not available

Source: U.S. Census Bureau, 2000 Census 5% Public Use Microdata Samples

How Much More Do College Graduates Earn in Idaho Relative to High School Graduates?

Difference in Median Annual Earnings Between College Graduates and High School Graduates in Idaho vs. the U.S. and the Top 10 States (18 to 64 Year Olds) for 2000

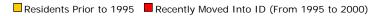


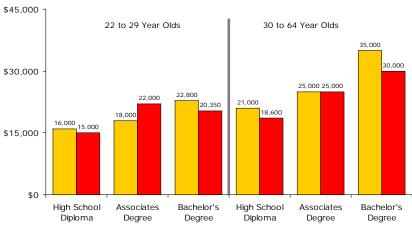
Note: The top ten states are different for each degree level.

Source: U.S. Census Bureau, 2000 Census 5% Public Use Microdata Samples

How Do the Earnings for Long-Term Idaho Residents Compare to Those Who Move In From Out-of-State?

Median Annual Earnings for Idaho Residents Prior to 1995 Compared to Those Who Moved In from Out-of-State (from 1995 to 2000) by Degree-Level and Age-Group





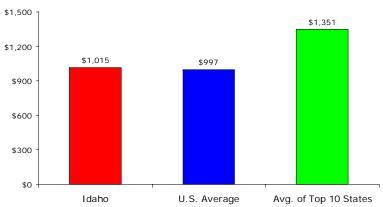
Source: U.S. Census Bureau, 2000 Census 5% Public Use Microdata Samples

State Investment in Postsecondary Education



What Does Idaho Invest In Postsecondary Education Relative to the Eligible Population 18 to 44 Years Old?

State Appropriations for Postsecondary Education* Per Resident 18 to 44 with a High School Diploma or Some College (but No College Degree) for 2003-04

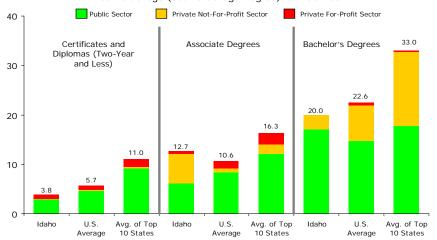


^{*} State appropriations include all state funds appropriated for state grant financial aid and exclude state funds targeted for research, agriculture, and medicine.

Sources: State Higher Education Executive Officers (SHEEO), US Census Bureau - 2000 Census

How Many Undergraduate Credentials Are Awarded Relative to the Eligible Population 18 to 44 Years Old?

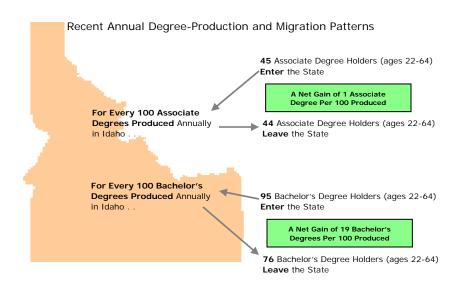
Credentials Awarded Per 1,000 Residents 18 to 44 with a High School Diploma or Some College (but No College Degree) for 2002-03



Note: The top ten states are different for each degree level. States that are large net-importers of students can produce larger numbers of degrees relative to the eligible populations. For more information regarding the migration of students see www.higheredinfo.org.

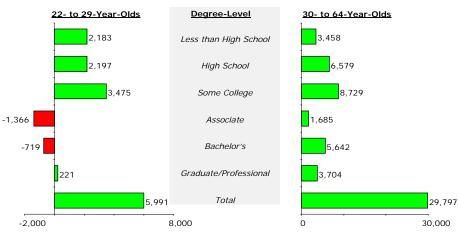
Sources: NCES, IPEDS Completions Survey (2002-03), U.S. Census Bureau 2000 Census

Is Idaho Benefiting from the Migration of College Graduates?



Sources: NCES IPEDS Completions Survey (3-year average degree production from 2001 to 2003), US Census Bureau (2000 5% Public Use Microdata Samples)

Net Gain or Loss By Degree-Level and Age-Group (1995 to 2000)



Note: Net "gain or loss" is the number of in-migrants minus the number of out-migrants Source: U.S. Census Bureau, 2000 Census 5% Public Use Microdata Samples

Idaho Summary

- Idaho students pay more for postsecondary education at public four- and two-year institutions and less than the U.S average at private four-year institutions (not-for-profit and for-profit).
- After attaining their degrees, the increase in earnings (over a high school diploma) for associate and bachelor's degree-earners is below the U.S. average and the average of the top ten states.
- With the exception of younger long-term residents (ages 22 to 29) with associate degrees, long-term Idaho residents earn as much or more on average than those who recently moved in from out-of-state at the high school, associate, and bachelor's levels.
- Idaho's investment in postsecondary education relative to its population 18 to 44 with a high school diploma or some college but no degree (the majority of residents ready to enter postsecondary education or complete degrees) is above the U.S. average but less than the average of the top ten states.
- Relative to the same population, Idaho's postsecondary education system awards more
 associate degrees than the U.S. average but fewer than the average of the top ten states. It
 awards fewer certificates, diplomas, and bachelor's degrees than the U.S. average and the
 average of the top ten states.
- Idaho experiences a net-gain of residents with college degrees particularly among residents with a bachelor's degree or higher. However, it also experiences a relatively large net inmigration of less-educated residents (those with less than a high school diploma or a high school diploma but no college).

Note: This analysis does not include measures for each state's K-12 system and their success in preparing residents for college (e.g., high school test scores and graduation rates). It also does not include state investment and performance in postsecondary education research. For more information on how well states do on these and many other measures, see www.higheredinfo.org.